



LED PAR38

10PAR38/LED/940/F40/DIM/GULW/T20 6/1FB

Philips LED spots with a single optic beam, provide a clean beam that's free from shadows with beam angles from 15 and 40 degrees to suit every general lighting application.

Product data

E26 [Single Contact Medium Screw]
25,000 hour(s)
50,000
LED
Yes
940 [CCT of 4000K]
40 degree(s)
900 lm
1,900 cd
Cool White (CW)
4000 K
90.00 lm/W
<4
90
n) 70 %
50 to 60 Hz
50 to 60 Hz
10 W
97 mA

Wattage Equivalent	90 W
Starting Time (Nom)	0.5 s
Warm-up time to 60% light	0.5 s
Power Factor (Fraction)	0.9
Voltage (Nom)	120 V
Temperature	
T-Case Maximum (Nom)	70 ℃
Controls and Dimming	
Dimmable	Only with specific dimmers
Mechanical and Housing	
Bulb Finish	Clear
Bulb Material	Glass
Bulb Shape	PAR38
Approval and Application	
Suitable For Accent Lighting	Yes
Energy Certifications	Energy Star
Product Data	
Order product name	10PAR38/LED/940/F40/DIM/GULW/T20
	6/1FB

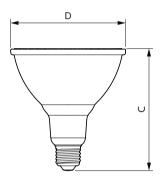
Datasheet, 2024, January 28 data subject to change

LED PAR38

Full product name	10PAR38/LED/940/F40/DIM/GULW/T20	
	6/1FB	
Order code	929003029304	
Material Nr. (12NC)	929003029304	
Numerator - Quantity Per Pack	1	


EAN/UPC - Product/Case	046677567910
Numerator - Packs per outer box	6
EAN/UPC - Case	50046677567915

Dimensional drawing



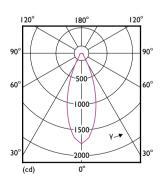
Product	D	С
10PAR38/LED/940/F40/DIM/GULW/T20 6/1FB	122 mm	129 mm

Photometric data

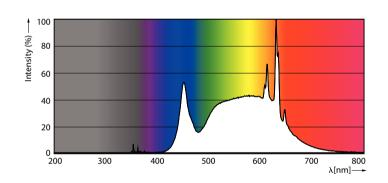




Accent Lighting Spots - 10PAR38/LED/940/F40/DIM/GULW/T20 6/1FB



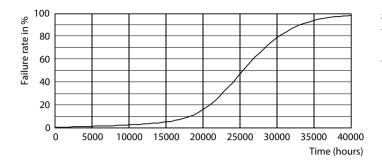
Light Distribution Diagram - 10PAR38/LED/940/F40/DIM/GULW/T20 6/1FB

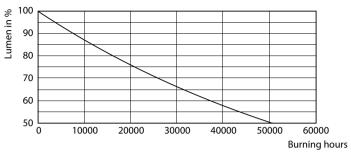


Spectral Power Distribution Colour - 10PAR38/LED/940/F40/DIM/GULW/T20 6/1FB

LED PAR38

Lifetime





Life Expectancy Diagram - 10PAR38/LED/940/F40/DIM/GULW/T20 6/1FB

Lumen Maintenance Diagram - 10PAR38/LED/940/F40/DIM/GULW/T20 6/1FB

